

National 5 Maths Pythagoras in a Circle

SQA past paper and specimen paper questions and answers by topic

SQA material is copyright © Scottish Qualifications Authority and has been reproduced by kind permission of SQA.

This resource is free to distribute and use on a non-commercial basis.

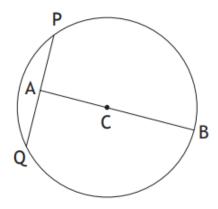
Visit Maths.scot for full worked solutions to each of these questions.



National 5 Maths SQA 2014 Paper 1 Question 12



The diagram below shows a circle, centre C.



The radius of the circle is 15 centimetres.

A is the mid-point of chord PQ.

The length of AB is 27 centimetres.

Calculate the length of PQ.

A

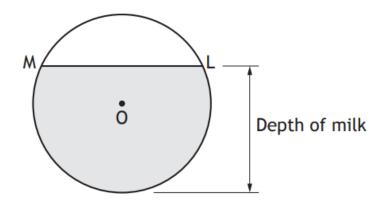
Answer:

18 cm

National 5 Maths SQA 2015 Paper 2 Question 12



The diagram below shows the circular cross-section of a milk tank.



The radius of the circle, centre 0, is 1.2 metres.

The width of the surface of the milk in the tank, represented by ML in the diagram, is 1.8 metres.

Calculate the depth of the milk in the tank.

4

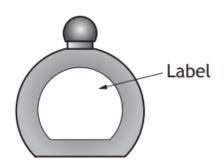
Answer:

1.99 m

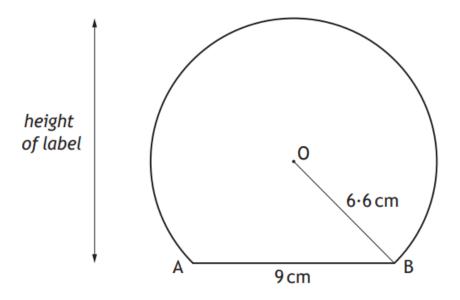
National 5 Maths SQA 2016 Paper 2 Question 15



This perfume bottle has a label in the shape of part of a circle.



A diagram of the label is shown below.



- The centre of the circle is O.
- The chord AB is 9 centimetres.
- The radius OB is 6.6 centimetres.

Find the height of the label.

4

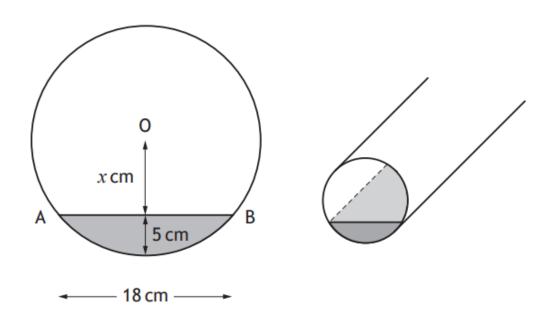
Answer:

11.4 cm

National 5 Maths SQA 2017 Specimen Paper 1 Question 16



A cylindrical pipe has water in it as shown.



The depth of the water at the deepest point is 5 centimetres.

The width of the water surface, AB, is 18 centimetres.

The radius of the pipe is r centimetres.

The distance from the centre, $\mathbf{0}$, of the pipe to the water surface is x centimetres.

(a) Write down an expression for x in terms of r.

1

(b) Calculate r, the radius of the pipe.

3

Answers:

(a)
$$x = r - 5$$

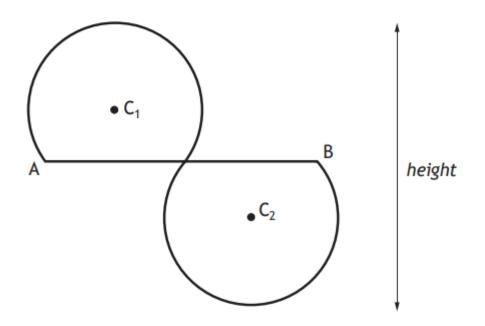
(b) 10.6 cm

National 5 Maths SQA 2017 Paper 2 Question 13



Two identical shapes are used to form a logo.

Each shape is part of a circle.



- The circles have centres C₁ and C₂.
- · The radius of each circle is 14 centimetres.
- · The logo has half-turn symmetry about the mid-point of AB.
- AB is 48 centimetres long.

Calculate the height of the logo.

4

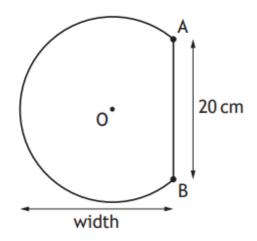
Answer:

42.4 cm

National 5 Maths SQA 2018 Paper 2 Question 12



The shape below is part of a circle, centre O.



The circle has radius 13 centimetres.

AB is a chord of length 20 centimetres.

Calculate the width of the shape.

Λ

Answer:

21.3 cm

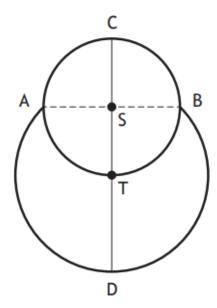
National 5 Maths SQA 2019 Paper 2 Question 18



The picture shows a cartoon snowman.



The diagram below represents the snowman.



- The head is a small circle, centre S, with diameter 15 centimetres
- The body is part of a larger circle, centre T
- The point T lies on the circumference of the small circle
- The points A and B lie on the circumferences of both circles

Calculate CD, the height of the snowman.

4

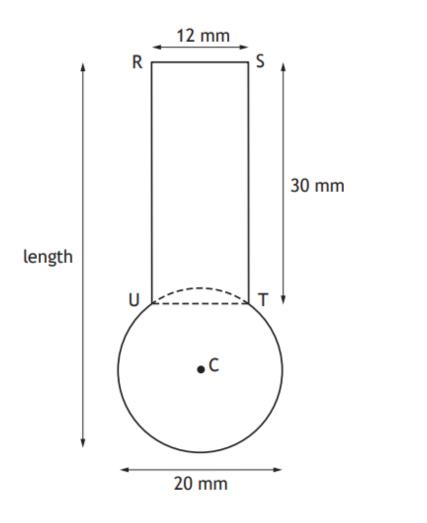
Answer: 25.6 cm


National 5 Maths SQA 2021 Paper 1 Question 18



The diagram below shows a design for a memory stick.

The design consists of a rectangle, RSTU and part of a circle, centre C.





- RS = UT = 12 millimetres
- RU = ST = 30 millimetres
- The diameter of the circle is 20 millimetres
- UT is a chord of the circle

Calculate the length of the memory stick.

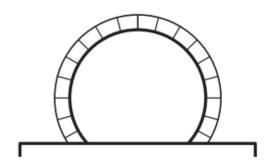
4

Answer: 48 mm

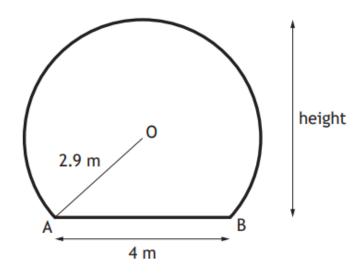
National 5 Maths SQA 2022 Paper 2 Question 8



A train tunnel has a circular cross-section with a horizontal floor.



A diagram of the cross-section is shown below.



- The centre of the circle is O.
- Chord AB is 4 metres.
- The radius OA is 2.9 metres.

Calculate the height of the tunnel.

4


Answer:

5 m

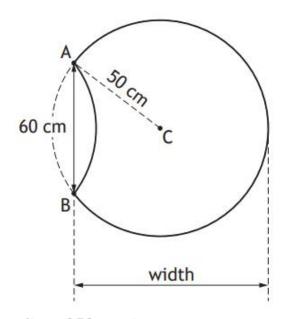
National 5 Maths SQA 2023 Paper 1 Question 10



Alan buys some identical paving slabs to make a path. Each slab is part of a circle.



The diagram below shows a single slab.



The circle, centre C, has a radius of 50 centimetres.

Length AB is 60 centimetres.

Calculate the width of the paving slab.

4

Answer: 90 cm